### C/VM1

**Verification Method for Solid Fuel Appliances** 

C/AS1

Acceptable Solution for Buildings with Sleeping (residential) and Limited Area Outbuildings (Risk Group SH)

For New Zealand Building Code Clauses C1-C6 Protection from Fire



#### **Using this Verification Method or Acceptable Solution**

The Ministry of Business, Innovation and Employment may amend parts of this document at any time. People using this document should check on a regular basis whether new versions have been published. The current version can be downloaded from www.dbh.govt.nz/compliance-documents

Users should make themselves familiar with the preface to the New Zealand Building Code Handbook, which describes the status of Verification Methods and Acceptable Solutions and explains other ways of achieving compliance.

Defined words (italicised in the text) are explained in the Building Code Clause A2 and in the Definitions section of this document. Classified uses of buildings are explained in the Building Code Clause A1.

Enquiries about the content of this document should be directed to:



The Ministry of Business, Innovation and Employment PO Box 10-729, Wellington.
Telephone 0800 242 243

Fax 04 494 0290

Email: info@dbh.govt.nz

ISBN: 978-0-478-38168-9 (print) ISBN: 978-0-478-38169-6 (electronic)

# Acceptable Solutions and Verification Methods are available from www.dbh.govt.nz/compliance-documents

#### New Zealand Government

© Ministry of Business, Innovation and Employment 2013

This document is protected by Crown copyright, unless indicated otherwise. The Ministry of Business, Innovation and Employment administers the copyright in this document. You may use and reproduce this document for your personal use or for the purposes of your business provided you reproduce the document accurately and not in an inappropriate or misleading context. You may not distribute this document to others or reproduce it for sale or profit.

The Ministry of Business, Innovation and Employment owns or has licences to use all images and trademarks in this document. You must not use or reproduce images and trademarks featured in this document for any purpose (except as part of an accurate reproduction of this document) unless you first obtain the written permission of the Ministry of Business, Innovation and Employment.

#### Status of C/VM1 and C/AS1

This Verification Method C/VM1 and the Acceptable Solution C/AS1 in this document provide a means of compliance with the New Zealand Building Code Clauses C1-C6 Protection from Fire. C/VM1 and C/AS1 are issued under section 22 of the Building Act 2004 respectively as a Verification Method and an Acceptable Solution.

This Verification Method and Acceptable Solution provide one way that can be used to show compliance with the New Zealand Building Code Clauses C1-C6 Protection from Fire. Other ways of complying with the Building Code are described, in general terms, in the preface of the New Zealand Building Code Handbook.

#### When can you use C/VM1 and C/AS1

This Verification Method C/VM1 and Acceptable Solution C/AS1 are effective from 19 December 2013. They can be used to show compliance with the Building Code Clauses C1-C6 Protection from Fire. They do not apply to building consent applications submitted before 19 December 2013.

The previous versions, Amendment 1 (Errata 1), of this Verification Method and Acceptable Solution can be used to show compliance with the Building Code Clauses C1-C6 Protection from Fire until 18 June 2014. They can be used for building consent applications submitted before 19 June 2014.

Document History				
	Date	Alterations		
New document	Effective from 10 April 2012		oublication that can be used to show Code Clauses C1-C6 Protection	
Amendment 1 (Errata 1)	Effective from 15 February 2013 until 18 June 2014	p. 5 Contents pp. 7–8 References p. 15 C/VM1 1.1.1 p. 17 C/AS1 Table 1.1	p. 19 C/AS1 1.3 pp. 25–26 C/AS1 5.1, 5.3.1, 5.3.2, 5.4, 5.5 p. 37 C/AS1 C4.1.2 and C5.1.1 p. 40 Index	
Amendment 2	Effective from 19 December 2013	p. 5 Contents p. 7 References p. 12 Definitions p. 17 C/AS1 1.1.1, Table 1.1 p. 18 C/AS1 Figure 1.1 p. 19 C/AS1 1.3 p. 21 C/AS1 Table 2.1 p. 22 C/AS1 3.4, Table 3.2	pp. 23–24 C/AS1 4.2, 4.3 pp. 25–26 C/AS1 5.1, 5.3.1, Table 5.1 p. 27 C/AS1 6.1 p. 29 C/AS1 7.2 p. 36 B2.1.1 p. 38 C6.1.2 p. 40 Index	

# Contents

Amend 2 Dec 2013

Errata 1 Feb 2013

			Page	
References			7	7.4 Downlights
Definitions				7.5 Open fires
	Veri	fication Method C/VM1	15	Appendix A (normative):
	1.1	Solid fuel appliances	15	Fire safety precautions
	Acce	eptable Solution C/AS1	16	Appendix B (normative): Fire sprinkler systems
	Part	1: General	16	Appendix C (normative):
	1.1	Introduction and scope	16	Test methods
	1.2	Using this Acceptable Solution	18	Index
	1.3	Alterations and changes of use to buildings	19	
		2: Firecells, fire safety systems fire resistance ratings	20	
	2.1	Provision of firecells	20	
	2.2	Fire safety systems	20	
	2.3	Fire resistance ratings	21	
	Part	3: Means of escape	22	
	3.1	This paragraph deliberately left blank	22	
	3.2	Number of escape routes	22	
	3.3	Height and width of escape routes	22	
	3.4	Length of escape routes	22	
		4: Control of internal fire and	23	
		ke spread	00	
	4.1	Fire separations	23	
	4.2	Surface finishes	23	
	4.3	Foamed plastics or exposed combustible insulating materials	23	
		5: Control of external fire spread	25	
	5.1	Fire resistance ratings	25	
	5.2	Roof projections	25	
	5.3	Protection from a lower roof	25	
	5.4	Exterior surface finishes	25	
	5.5	Carports and similar construction	26	
		<b>6: Firefighting</b> Fire Service vehicular access	<b>27</b>	
	6.1		27 20	
	7.1	7: Prevention of fire occurring	<b>28</b> 28	
	7.1 7.2	Solid fuel appliances Gas-burning appliances	28 29	
	7.2 7.3		29	
	1.5	Oil-fired appliances	23	



29 30 **35** 

36

37

40



### References

For the purposes of New Zealand Building Code compliance, the New Zealand and other Standards, and other documents referred to in this Verification Method and Acceptable Solution (primary reference documents) shall be the editions, along with their specific amendments, listed below. Where the primary reference documents refer to other Standards or other documents (secondary reference documents), which in turn may also refer to other Standards or other documents, and so on (lower order reference documents), then the applicable version of these secondary and lower order reference documents shall be the version in effect at the date this Verification Method and Acceptable Solution were published.

			Where quoted
	Standards New	Zealand	
	NZS/BS 476:- Part 21: 1987	Fire tests on building materials and structures Methods for determination of the fire resistance of loadbearing elements of construction	AS1 C5.1.1
	Part 22: 1987	Methods for determination of the fire resistance of non-loadbearing elements of construction	AS1 C5.1.1
	AS/NZS 1668:-	The use of ventilation and air conditioning in buildings	VM1 1.1.1
Errata 1 Feb 2013	Part 1: 1998	Fire and smoke control in multi-compartment buildings  Amend: 1	AS1 A2.1.1
	AS/NZS 2918: 20	01 Domestic solid fuel burning appliances – installation	AS1 7.1.1, 7.1.2, 7.3.3 7.5.5, 7.5.10 Comment, Figure 7.2
	NZS 4510: 2008	Fire hydrant systems for buildings  Amend: 1	AS1 A2.1.1
	NZS 4512: 2010	Fire detection and alarm systems in buildings	AS1 Table 2.1, Table 3.2, A2.1.1, C6.1.6
	NZS 4515: 2009	Fire sprinkler systems for life safety in occupancies of less than 2000 m <sup>2</sup>	AS1 Table 2.1, Table 3.2, Table 5.1, B3.1.1
	NZS 4517: 2010	Fire sprinkler systems for houses	AS1 Table 3.2
	NZS 4520: 2010	Fire resistant doorsets	AS1 C6.1.1
	NZS 4541: 2013	Automatic fire sprinkler systems	Definitions, B2.1.1
	AS/NZS 5601:- Part 1: 2010	Gas installation General installations Amend: 1	AS1 7.2.1, 7.2.2
Amend 2 Dec 2013	AS/NZS 60598: 2 Part 2.2 Particu	1001 Luminaires  Ular requirements – Recessed luminaires  Amend: AA	AS1 7.4.1

Amend: AA



	Standards Austr	ralia	Where quoted
	AS 1366:- Part 1: 1992	Rigid cellular plastics sheets for thermal insulation Rigid cellular polyurethane (RC/PUR) Amend: 1	AS1 4.2.2
	Part 2: 1992 Part 3: 1992	Rigid cellular polyisocyanurate (RC/PIR) Rigid cellular polystyrene – moulded (RC/PS-M)  Amend: 1	AS1 4.2.2 AS1 4.2.2
	Part 4: 1989	Rigid cellular polystyrene – extruded (RC/PS-E)	AS1 4.2.2
	AS 1530:-	Methods for fire tests on building materials, components and structures	
	Part 1: 1994	Combustibility test for materials AS1 C4.1.1	Definitions,
	Part 2: 1993 Part 4: 2005	Test for flammability of materials Fire-resistance tests of elements of building construction	AS1 C3.1 AS1 C5.1.1
	AS 1691: 1985	Domestic oil-fired appliances – installation	AS1 7.3.1, 7.3.2
	AS 4072:-	Components for the protection of openings in fire-resistant separating elements	
Errata 1 Feb 2013	Part 1: 2005	Service penetrations and control joints  Amend: 1	AS1 C5.1.2
	European Stand	ards	
Errata 1 Feb 2013			
	International Sta	andards Organisation	
	ISO 5660:-	Reaction-to-fire tests – Heat release, smoke production and mass loss rate	
<b>.</b>	Part 1: 2002	Heat release rate (cone calorimeter method)	AS1 C4.1.2, C7.1.1, C7.1.2
Errata 1 Feb 2013	Part 2: 2002	Smoke production rate (dynamic measurement)	Definitions, AS1 C4.1.2
	ISO 9239:- Part 1: 2010	Reaction to fire tests for flooring Determination of the burning behaviour using a radiant heat source.	AS1 C2.1
Errata 1 Feb 2013	ISO 9705: 1993	Fire tests – Full scale room test for surface products	AS1 C4.1.2
	New Zealand Le	gislation	
	Hazardous Substa	ances and New Organisms Act 1996	AS1 1.1.5



### **Definitions**

The full list of definitions for italicised words may be found in the New Zealand Building Code Handbook.

**Building** has the meaning given to it by sections 8 and 9 of the Building Act 2004.

#### Comment:

Notwithstanding the definition of *building*, a number of separated *buildings* cannot be taken as a single *firecell* for the purposes of this Acceptable Solution.

#### **Building Act 2004 (the Building Act)**

means the principal legislation dealing with building controls in New Zealand.

#### Comment:

The *Building Act* applies to the construction, alteration, and demolition of new and existing buildings throughout New Zealand.

**Building Code** means the regulations made under section 400 of the *Building Act 2004*.

**Building element** Any structural and non-structural component or assembly incorporated into or associated with a *building*. Included are *fixtures*, services, *drains*, permanent mechanical installations for access, glazing, partitions, ceilings and temporary supports.

**Building height** Building height means the vertical distance between the floor level of the lowest *occupied space* above the ground and the top of the highest occupied floor, but not including spaces located within or on the roof that enclose stairways, lift shafts, or machinery rooms.

**Chimney** A *non-combustible* structure which encloses one or more *flues*, *fireplaces* or other heating appliances.

**Chimney back** The *non-combustible* wall forming the back of a *fireplace*.

**Chimney breast** The front *fireplace* wall *construction* above the *fireplace* opening.

**Chimney jambs** The side walls of a *fireplace*.

Combustible See non-combustible.

**Construct** in relation to a *building*, includes to design, build, erect, prefabricate, and relocate the *building*; and construction has a corresponding meaning.

**Dead end** That part of an open path where escape is possible in only one direction.

#### Comment:

A dead end ceases to exist where the escape route reaches a point in the open path which offers alternative directions of travel, or at a final exit or an exitway.

**Doorset** A complete assembly comprising a door leaf or leaves including any glazed or solid panels adjacent to or over the leaves within the door frame including hardware or other inbuilt features; and a door frame, if any, with its fixings to the wall and, for a sliding or tilting door, all guides and their respective fixings to the lintel, wall or sill.

Early childhood centre (ECC) means premises used regularly for the education or care of 3 or more children (not being children of the persons providing the education or care, or children enrolled at a school being provided with education or care before or after school) under the age of six—

- a) by the day or part of a day; but
- b) not for any continuous period of more than seven days.

ECC does not include home based early childhood services.

**Escape route** A continuous unobstructed route from any *occupied space* in a *building* to a *final exit* to enable occupants to reach a *safe place*, and shall comprise one or more of the following: *open paths* and *safe paths*.

#### Comment:

Doors are not obstructions in an escape route provided they comply with C/AS1 and D1/AS1.



**External wall** Any exterior face of a *building* within 30° of vertical, consisting of *primary* and/or *secondary elements* intended to provide protection against the outdoor environment, but which may also contain *unprotected areas*.

#### Comment:

A roof is an external wall if within 30° of the vertical.

**Fire** The state of combustion during which flammable materials burn producing heat, toxic gases, or smoke or flame or any combination of these.

**Firecell** Any space including a group of contiguous spaces on the same or different levels within a *building*, which is enclosed by any combination of *fire separations*, *external walls*, roofs, and floors.

#### Comment:

Floors, in this context, includes ground floors, and those in which the underside is exposed to the external environment (eg, when cantilevered). Note also that internal floors between *firecells* are *fire separations*.

**Fire door** A doorset, single or multi-leaf, having a specific *fire resistance rating*, and in certain situations a smoke control capability, and forming part of a *fire separation*. The door, in the event of *fire*, if not already closed, will close automatically and be self latching.

**Fireplace** A space formed by the chimney back, the chimney jambs, and the chimney breast in which fuel is burned for the purpose of heating the room into which it opens.

Fire resistance rating (FRR) The term used to describe the minimum fire resistance required of primary and secondary elements as determined in the standard test for fire resistance, or in accordance with a specific calculation method verified by experimental data from standard fire resistance tests. It comprises three numbers giving the time in minutes for which each of the criteria structural adequacy, integrity and insulation are satisfied, and is presented always in that order.

#### Comment:

Examples of FRRs are:

- a) 60/60/30 indicating structural adequacy
   60 minutes, integrity 60 minutes, insulation
   30 minutes.
- b) 30/-/- indicating *structural adequacy* 30 minutes, but no time requirement for *integrity* or *insulation*.
- 60/30/x indicating structural adequacy of 60 minutes, integrity of 30 minutes, and a requirement for insulation.

**Fire retardant** A substance or a treatment, incorporated in or applied to a material, which suppresses or delays the combustion of that material under specified conditions.

**Fire safety systems** means the combination of all active and passive protection methods used in a *building* to—

- (a) warn people of an emergency; and
- (b) provide for safe evacuation; and
- (c) provide for access by, and the safety of, firefighters; and
- (d) restrict the spread of fire; and
- (e) limit the impact of *fire* on structural stability

**Fire separation** Any building element which separates firecells or firecells and safe paths, and provides a specific fire resistance rating.

**Fire stop** A material or method of *construction* used to restrict the spread of *fire* within or through *fire separations*, and having a *FRR* no less than that of the *fire separation*.

#### Comment:

Fire stops are mainly used to seal around penetrations, but can also be used to seal narrow gaps between building elements.

**Flammability index (FI)** That index number for flammability, which is determined according to the *standard test* method for flammability of thin flexible materials.

**Flue** The passage through which the products of combustion are conveyed to the outside.



**Flue liner** Pipes or linings of *fire clay*, metal or *fire* brick that surrounds *flues*.

**Flue system** A series of interconnecting *flue* pipe casings which form a safe passage (*flue*) for conveying products of combustion from within an appliance to the outside of a *building* or structure.

Foamed plastics Combustible foamed plastic polymeric materials of low density (typically less than 100 kg/m³) and are classified as cellular polymers which are manufactured by creating a multitude of fine void (typically 90 to 98%) distributed more or less uniformly throughout the product. Examples of foamed plastics are latex foams, polyethylene foams, polyvinyl chloride foams, expanded or extruded polystyrene foams, phenolic foams, ureaformaldehyde foams, polyurethane foams and polychloropene foams.

#### Comment:

- Foamed plastics may be rigid or flexible, but rigid foams are the most common in building products. When burnt they tend to generate high levels of heat energy (kJ/kg) and varying quantities of smoke and other toxic gases depending on the nature and volume of the particular product.
- Where doubt exists as to whether a building material is foamed plastics, an opinion should be sought from a person or organisation with appropriate skill and experience in fire engineering. That opinion should be included with the building consent application to the building consent authority.

**Group Number** The classification number for a material used as a finish, surface, lining, or attachment to a wall or ceiling within an *occupied space* and determined according to the *standard test* methods for measuring the properties of lining materials.

#### Comment:

The method for determining a Group Number is described in C/VM2 Appendix A.

**Handrail** A rail to provide support to, or assist with the movement of a *person*.

**Hazardous substance** has the meaning ascribed to it by section 2 of the Fire Service Act 1975 and section 2 of the Hazardous Substances and New Organisms Act 1996.

**Hearth** The insulating floor under the *fire* and in front and at the sides of the *fireplace*.

#### Household unit

- (a) means a *building* or group of *buildings*, or part of a *building* or group of *buildings*, that is—
  - (i) used, or intended to be used, only or mainly for residential purposes; and
  - (ii) occupied, or intended to be occupied, exclusively as the home or residence of not more than 1 household; but
- (b) does not include a hostel, boarding house, or other specialised accommodation.

**HVAC** An abbreviation for heating, ventilating and airconditioning.

**Insulating material** A material that has a thermal conductivity of less than 0.07 W/mK.

**Insulation** In the context of *fire* protection, the time in minutes for which a prototype specimen of a *fire separation*, when subjected to the *standard test* for *fire* resistance, has limited the transmission of heat through the specimen.

**Integrity** In the context of *fire* protection, the time in minutes for which a prototype specimen of a *fire separation*, when subjected to the *standard test* for *fire* resistance, has prevented the passage of flame or hot gases.

#### Comment:

The precise meaning of *integrity* depends on the type of *building elements* being treated and how it is defined in the *standard test* being used.

**Life rating** The *fire resistance rating* to be applied to elements of *construction* that allows movement of people from their location in a *building* to a *safe place*.



**Means of escape from fire** In relation to a *building* that has a floor area,—

- a) means continuous unobstructed routes of travel from any part of the floor area of that *building* to a place of safety; and
- b) includes all active and passive protection features required to warn people of *fire* and to assist in protecting people from the effects of *fire* in the course of their escape from the *fire*.

#### Comment:

Amend 2 Dec 2013 Means of escape include features providing visibility in escape routes complying with F6 and signs complying with F8.

**Multi-unit dwelling** Applies to a *building* or use which contains more than one separate household or family.

**Non-combustible** Materials shall be classified as *combustible* or *non-combustible* when tested to AS 1530 Part 1.

**Occupant load** The greatest number of people likely to occupy a particular space within a *building*. It is determined by:

- a) dividing the total floor area by the m<sup>2</sup> per person (occupant density) for the activity being undertaken, or
- b) for sleeping areas, counting the number of sleeping (or care) spaces, or
- c) for fixed seating areas, counting the number of seats.

#### Comment:

See Paragraphs 1.4.5 (for fixed seating) and 1.4.6 (for sleeping areas) where appropriate.

**Occupied space** Any space within a *building* in which a *person* will be present from time to time during the *intended use* of the *building*.

**Open path** That part of an *escape route* (including *dead ends*) within a *firecell* where occupants may be exposed to *fire* or smoke while making their escape.

**Owner** In relation to land and any *buildings* on the land,—

- (a) means the person who—
  - (i) is entitled to the rack rent from the land;or
  - (ii) would be so entitled if the land were let to a tenant at a rack rent; and

#### (b) includes—

- (i) the *owner* of the fee simple of the land; and
- (ii) any person who has agreed in writing, whether conditionally or unconditionally, to purchase the land or any leasehold estate or interest in the land or to take a lease of the land and who is bound by the agreement because the agreement is still in force.

**Penetration** A building element passing through an opening in a fire separation.

#### Comment:

A penetration may include, but is not limited to: pipes, cables, ducts, hoses, drains, cable trays, ropes, data outlets, power outlets, hatches, glazing, structural bracing etc.

Amend 2 Dec 2013

**People with disabilities** People whose ability to use *buildings* is affected by mental, physical, hearing or sight impairment.

**Primary element** A *building element* providing the basic loadbearing capacity to the structure, and which if affected by *fire* may initiate instability or premature structural collapse.

#### Comment:

Suspended floors in multi-storey buildings are primary elements.

**Property rating** The *fire resistance rating* to be applied to elements of *construction* that allows for protection of *other property* 

Relevant boundary Relevant boundary means the boundary of an allotment that is other property in relation to the building in question and from which is measured the separation between the building and that other property; and for the external wall of any building, the relevant boundary is the nearest of—

- (a) a boundary of a freehold allotment, except that if the other property is a road, railway line, or public open space, the relevant boundary is the boundary on the far side of that other *property*; or
- (b) a boundary of a cross-lease or a company lease or a licence, except that if the other property is open space to which the lessee or licensee of the building in question has an exclusive right of access and occupation or to which 2 or more occupiers of the building in question have rights of access and occupation, the relevant boundary is the boundary on the far side of that other property; or
- (c) a boundary shown on a unit plan (but excluding a boundary between a principal unit and its accessory unit), except that if the other property is open space and is common property, the relevant boundary is the boundary on the far side of that other property.

#### Comment:

- 1. Where an easement, such as a right of way, occurs within an allotment, the relevant boundary shall remain the same as if the easement did not exist.
- 2. Boundaries within a cross-lease or company lease or licence are shown on a survey plan. In some cases the boundary is the external wall or roof of a building.
- 3. The unit title boundaries of principal units, accessory units, and common property are shown in the unit plan. A boundary is frequently an internal or external wall, an upper floor, or the roof of a building.
- 4. A wall along a *boundary* between two *allotments* is called a "party wall" when the owners of the allotments each have legal rights in respect of that wall registered by way of easements on one or both titles. An internal wall between cross-leases, company leases, or unit titles, or between one of them and common property, is not generally called a party wall but in that case also the lessees, unit title holders, or corporate body concerned each have legal rights in respect of that wall. Such a wall separates areas which are other property in relation to each other, but the wall itself is part of each property. The *fire* protection consequence of that legal concept is that such a wall can be regarded as a fire separation providing protection against horizontal fire spread in each direction. In other words, that wall may provide the appropriate FRR instead of each property having its own wall of that FRR.

**Risk group** The classification of a *building* or firecells within a building according to the use to which it is intended to be put.

Safe place A place, outside of and in the vicinity of a single building unit, from which people may safely disperse after escaping the effects of a fire. It may be a place such as a street, open space, public space or an adjacent building unit.

#### Comment:

The Fire Safety and Evacuation of Buildings Regulations 2006 use the term place of safety and allow the place of safety to be within the building provided that it is protected with a sprinkler system. In this Acceptable Solution a place of safety can only be within a building in Risk Group SI.

**Secondary element** A building element not providing load bearing capacity to the structure and if affected by fire, instability or collapse of the building structure will not occur.

**Smokecell** A space within a *building* which is enclosed by an envelope of smoke separations, or external walls, roofs, and floors.

Smoke control door A doorset that complies with Appendix C, C6.1.2 of this acceptable solution.

**Stability** In the context of *fire* protection is the support provided to a building element having a FRR, intended to avoid premature failure due to structural collapse as a result of applied load, dead and live loads or as a result of any additional loads caused by fire

Standard test A test method which is recognised as being appropriate for the fire protection properties being assessed.

#### Comment:

A list of standard test methods is given in Appendix C.

**Structural adequacy** In the context of the standard test for fire resistance, is the time in minutes for which a prototype specimen has continued to carry its applied load within defined deflection limits.

#### Comment:

The fire design load should be as specified in B1/VM1.



**Surface finish** The combination of a surface coating and substrate material on surfaces of *building elements* exposed to view. It can be an applied decorative coating or the uncoated *building element* itself. For interior surfaces the requirements are evaluated in terms of a *Group Number*. For exterior surfaces the requirements are evaluated in terms of rate of heat release as determined by Appendix C, Paragraph C6.1.

**Unprotected area** In relation to an *external* wall of a building, this means:

- a) Any part of the *external wall* which is not *fire* rated or has less than the required *FRR*, and
- b) Any part of the external wall which has combustible material more than
   1.0 mm thick attached or applied to its external face, whether for cladding or any other purpose.

#### Comment:

Unprotected area includes non-fire rated windows, doors, or other openings, and non-fire rated external wall construction.



# Verification Method C/VM1

#### 1.1 Solid Fuel Appliances

#### **Limiting heat transfer**

Errata 1 Feb 2013 **1.1.1** Compliance with NZBC Performances C2.2 and C2.3 may be verified for solid fuel burning appliances by meeting the appropriate test requirements of AS/NZS 2918.



# Acceptable Solution C/AS1 Part 1: General

#### **CONTENTS**

- 1.1 Introduction and scope
- 1.2 **Using this Acceptable Solution**
- 13 Alterations and changes of use to buildings

#### Introduction and scope

This Acceptable Solution can be used for establishing compliance with NZBC C1 to C6 Protection from Fire. It is one of a suite of Acceptable Solutions C/AS1 to C/AS7, each of them corresponding to a risk group (summarised in Table 1.1 and defined in Paragraph 1.1.1).

If the uses of a building, or part of a building, cover more than one risk group, one or more of these Acceptable Solutions may need to be followed to demonstrate compliance. Paragraph 1.2 explains how to determine the relevant risk groups for the building activities.

Notes shown under 'Comment', occurring throughout this document, are for guidance purposes only and do not form part of this Acceptable Solution. Words in italic are defined at the front of this document. For Part 1 of this Acceptable Solution, paragraphs containing similar information are allocated the same reference numbers as Acceptable Solutions C/AS2 to C/AS6. If there is no corresponding information in this Acceptable Solution, the numbering is preserved by the notation: "THIS PARAGRAPH DELIBERATELY LEFT BLANK".

For other parts of this Acceptable Solution, the numbering loosely follows that of C/AS2 to C/AS6 but it retains consecutive numbering.

Appendices to this Acceptable Solution have equal status to this Acceptable Solution. Note that the Appendices have been included in their entirety but not all requirements are relevant to risk growth SH.

#### Comment:

It is recommended that the commentary document for Acceptable Solutions C/AS1 to C/AS7 be read in conjunction with this Acceptable Solution.



Amend 2 Dec 2013

Errata 1 Feb 2013

	Table 1.1	Risk groups and Acceptable Solutions				
		Acceptable Solution	Risk group	Applies to		
	C/AS1	Single household units and small multi-unit dwellings	SH	Houses, townhouses and small <i>multi-unit dwellings</i> Limited area outbuildings		
	C/AS2	Sleeping (non institutional)	SM	Permanent accommodation eg, apartments  Transient accommodation eg, hotels, motels, hostels, backpackers  Education accommodation		
	C/AS3	Care or detention	SI	Institutions, hospitals (excluding special care facilities), residential care, resthomes, medical day treatment (using sedation), detention facilities (excluding prisons)		
	C/AS4	Public access and educational facilities	CA	Crowds, halls, recreation centres, public libraries (<2.4 m storage height), cinemas, shops, personal services (eg, dentists and doctors except as included above, beautician and hairdressing salons), schools, restaurants and cafes, early childhood centres		
	C/AS5	Business, commercial and low level storage	WB	Offices (including professional services such as law and accountancy practices), laboratories, workshops, manufacturing (excluding <i>foamed plastics</i> ), factories, processing, cool stores (capable of <3.0 m storage height) and warehouses and other storage units capable of <5.0 m storage height, light aircraft hangars		
	C/AS6	High level storage and other high risks	WS	Warehouses (capable of $\geq$ 5.0 m storage height), cool stores (capable of $\geq$ 3.0 m storage height), trading and bulk retail ( $\geq$ 3.0 m storage height)		
	C/AS7	Vehicle storage and parking	VP	Vehicle parking – within a building or a separate building		

Comment:

Designing a building to provide fire safety involves decisions on both the construction materials and layout needed to reduce the risk to an acceptable level. The risk is assessed according to: the number and mobility of the occupants (occupant load and risk group of the building); the activities undertaken within the building; and the nature of the building materials and contents. This assessment allows each building activity to be categorised in a risk group, which is the basis for determining fire safety features.

The *fire* safety requirements for *risk group* SH do not depend on the *occupant load* of the *firecells*.

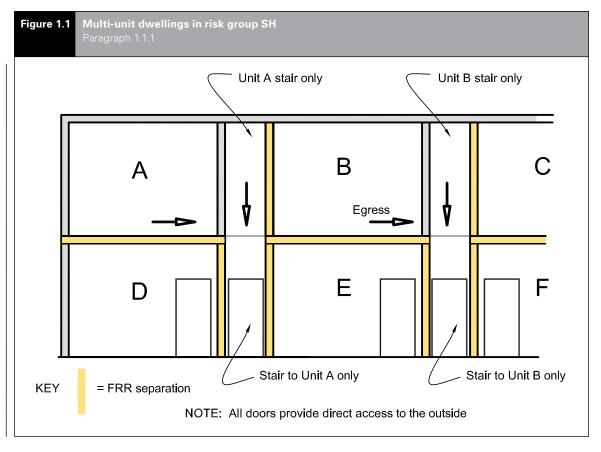
#### Scope

**1.1.1** The scope of this Acceptable Solution is restricted to *risk group* SH. This covers *buildings* where people sleep including multi-unit residential with some restrictions on height and outbuildings (as described in Clause A1 8.0 of NZBC up to a maximum floor area of 100 m<sup>2</sup>).

This includes the following:

- a) Single household units
- b) Multi-unit dwellings with no more than one unit above another (see Figure 1.1) and where each unit has an *escape route* independent of all other units, and including associated garages or carports whether or not they are part of the same *building*
- c) Detached dwellings used as boarding houses for fewer than six people (not including members of the residing family)
- d) Garages that are part of a *household unit*, and
- e) Garages shared by more than one household unit. The garage shall be fire separated from each adjacent household unit with fire rated construction of 30/30/30.

Dec 2013



Amend 2 Dec 2013

### Outside the scope of this Acceptable Solution

- **1.1.2** Buildings or parts of buildings in risk groups other than SH are outside the scope of this Acceptable Solution. Refer to Table 1.1 and use the corresponding Acceptable Solution instead.
- **1.1.3** THIS PARAGRAPH DELIBERATELY LEFT BLANK
- **1.1.4** THIS PARAGRAPH DELIBERATELY LEFT BLANK

# Hazardous substances not covered by this Acceptable Solution

**1.1.5** This Acceptable Solution does not provide for any use, storage or processing of *hazardous substances*. Compliance with NZBC F3 and the Hazardous Substances and New Organisms Act 1996 shall be ensured where applicable in addition to the requirements of this Acceptable Solution.

#### 1.2 Using this Acceptable Solution

**1.2.1** The process for using this Acceptable Solution shall be as follows.

# Step 1: Determine which Acceptable Solutions apply

- a) Determine the *risk group* for each of the activities carried out in the *building* (refer to Table 1.1 and to Paragraph 1.1.1 of this and the other Acceptable Solutions). If the activity is not listed explicitly, choose the nearest suitable *risk group*.
- b) DELIBERATELY LEFT BLANK
- c) DELIBERATELY LEFT BLANK
- d) DELIBERATELY LEFT BLANK

#### Comment:

Firecells: The Acceptable Solutions use the concept of *firecells* to divide *buildings* into compartments. Each *firecell* can be considered individually in the first instance and subsequently the *fire* safety requirements for the whole *building* can be developed, for example when considering a multi-storey *building* that has different activities on a number of floors, or even has different activities/uses on the same floor.

Future flexibility: A building is very likely to undergo one or more changes of use over its lifetime. Even under the same use, floor layout and furnishing will alter to accommodate changes in technology and occupant practices. Therefore, at the time of initial construction, owners should consider the advantages of providing for fire safety systems to suit alternative occupancies as these systems could be difficult or excessively expensive to install at a later date.

## Step 2: Determine the parameters for risk group SH

- a) Establish the relevant *building* measurements (these will include *building height*, floor plans, wall openings and distances to *relevant boundaries*).
- b) DELIBERATELY LEFT BLANK.

#### Comment:

Applying the Acceptable Solution depends largely on the basic *building* measurements as above. Therefore, you should determine these as accurately as possible before using this document.

# Step 3: Satisfy the fire safety requirements

Satisfy the *fire* safety requirements of this Acceptable Solution (refer to Parts 2-7), based on the *building's* dimensions and features where required.

#### **Primary risk groups**

- **1.2.2** THIS PARAGRAPH DELIBERATELY LEFT BLANK
- **1.2.3** THIS PARAGRAPH DELIBERATELY LEFT BLANK

# 1.3 Alterations and changes of use to buildings

If this Acceptable Solution is being used for an assessment of an existing *building* that is being *altered* Parts 1, 2, 3 and 4 of this Acceptable Solution shall be considered to the extent necessary for compliance with the *Building Act* s112.

Errata 1 Feb 2013, Amend 2 Dec 2013

The *building work* itself shall comply fully with this Acceptable Solution.

Errata 1 Feb 2013

If this Acceptable Solution is being used where an existing *building* is undergoing a change of use, Parts 1, 2, 3, 4 and 5 of this Acceptable Solution shall be considered to the extent necessary for compliance with the *Building Act*.

Amend 2 Dec 2013

Where compliance with the requirements of the *Building Act* for alterations and changes of use is not fully demonstrated through using this Acceptable Solution, the level of the assessment required shall be agreed with the *building consent authority* or *territoral authority*.

#### Comment:

The extent of assessment should be consistent with a number of risk factors including:

- a) Age of the building
- b) Importance level of the building
- c) Extent of the alteration.

Amend 2 Dec 2013



# Part 2: Firecells, fire safety systems and fire resistance ratings

#### **CONTENTS**

- 2.1 Provision of firecells
- 2.2 Fire safety systems
- 2.3 Fire resistance ratings

#### 2.1 Provision of firecells

#### Firecell floor area limits

**2.1.1** There are no requirements relating to *firecells* for *risk group* SH.

#### 2.2 Fire safety systems

**2.2.1** The *fire safety systems* required for *risk group* SH are that each *household unit* shall be provided with Type 1 smoke alarms in accordance with Acceptable Solution F7/AS1. Alarm system types shall be as defined in Table 2.1.



Table 2.1 Fire	e safety systems specified in this Acceptable Solut	tion
Type of system	System description	Relevant Standards for installation
1	Domestic smoke alarm	Acceptable Solution F7/AS1
4	Smoke detection and alarm system with manual call points	NZS 4512
5	Enhanced smoke detection and alarm system with manual call points	NZS 4512
6	Automatic fire sprinkler system	NZS 4515
7	Automatic <i>fire</i> sprinkler system with smoke detection and alarm system	NZS 4515, NZS 4512

Amend 2

### 2.3 Fire resistance ratings

#### **FRR values**

**2.3.1** Unless explicitly stated otherwise in this Acceptable Solution, the *fire resistance ratings (FRRs)* that shall apply for this *risk group* are as follows:

Life rating = 30 minutes. This applies to fire rating requirements in Part 3: Means of escape and Part 4: Control of internal fire and smoke spread.

Property rating = 30 minutes. This applies to *fire* rating requirements in Part 5: External spread of fire.

#### Comment:

Throughout this Acceptable Solution, minimum *FRRs* are specified for particular situations. It is therefore essential to check for specific requirements.



# Part 3: Means of escape

#### **CONTENTS**

- 3.1 This paragraph deliberately left blank
- 3.2 Number of escape routes
- Height and width of escape routes 3.3
- 3.4 Length of escape routes

#### THIS PARAGRAPH DELIBERATELY LEFT BLANK

#### Number of escape routes

Risk group SH may be served by a single escape route provided the permitted dead end open path distance specified in Paragraph 3.4 is not exceeded.

#### Height and width of escape routes 3.3

There are no restrictions (other than those required by other Building Code Clauses) on the height and width of escape routes for risk group SH.

#### Length of escape routes

An escape route in outbuildings may be any length, but the lengths of dead ends and total open paths in other buildings to which this Acceptable Solution applies shall not exceed the distances given in Table 3.2.

Amend 2 Dec 2013

Table 3.2 Trave	able 3.2 Travel distances on escape routes				
	Type 1 system only	NZS 4512 Smoke detection system	NZS 4517 Sprinkler system with Type 1 (in single household units only)	NZS 4515 Sprinkler system with Type 1	NZS 4515 Sprinkler system and NZS 4512 Smoke detection system
Dead end open path	25 m	35 m	35 m	40 m	50 m
Total open path	60 m	75 m	75 m	90 m	120 m
For definition of system types, see Table 2.1.					

Amend 2



# Part 4: Control of internal fire and smoke spread

#### **CONTENTS**

- 4.1 Fire separations
- 4.2 Surface finishes

Amend 2 Dec 2013 4.3 Foamed plastics or exposed combustible insulating materials

#### 4.1 Fire separations

Each household unit, including any garage and escape routes in multi-unit dwellings, shall be fire separated from other household units and any escape routes with fire separations having an FRR of no less than 30/30/30.

#### Comment:

An ancillary unit such as a granny flat is a separate household unit to the primary dwelling, and there must be a *fire separation* between it and the primary dwelling.

#### 4.2 Surface finishes

Except where foamed plastic building materials or exposed combustible insulating materials are used, there are no surface finish requirements in risk group SH.

Amend 2

# 4.3 Foamed plastics or exposed combustible insulating materials

Amend 2 Dec 2013

Where foamed plastics or exposed combustible insulating materials form part of a wall, ceiling or roof system, the completed system (see comment) shall achieve a Group Number of not more than 3. The foamed plastics shall comply with the flame propagation criteria as specified in AS 1366 for the type of material being used. The above requirements do not apply to the following building elements:

Amend 2 Dec 2013

- a) Small areas of non-conforming product within a firecell with a total aggregate surface area of not more than 5.0 m<sup>2</sup>
- b) Electrical switches, outlets, cover plates and similar small discontinuous areas
- c) Pipes and cables used to distribute power or services
- d) Handrails and general decorative trim of any material such as architraves, skirtings and window components, including reveals, provided these do not exceed 5% of the surface area of the wall or ceiling they are part of

Amend 2 Dec 2013



e) Damp-proof courses, seals, caulking, flashings, thermal breaks and ground moisture barriers

Amend 2 Dec 2013

- g) Individual doorsets
- h) Continuous areas of permanently installed openable wall partitions, having a surface area of not more than 25% of the divided room floor area or 5.0 m<sup>2</sup>, whichever is the greater,

#### Comment:

The completed system may or may not include a surface lining product enclosing any insulation material from any adjacent occupied space. If a surface lining is not included, then the foamed plastics or combustible insulating materials when tested alone shall achieve a Group Number of 3, otherwise a surface lining is also required such that the completed system achieves a Group Number of 3. This paragraph applies to foamed plastics building materials whether exposed to view from the occupied space or enclosed.

The method of assigning the *Group Number* to a material is specified in Verification Method C/VM2 Appendix A.

# Part 5: Control of external fire spread

#### **CONTENTS**

- 5.1 Fire resistance ratings
- 5.2 Roof projections
- 5.3 Exterior surface finishes
- 5.4 Carports and similar construction

#### 5.1 Fire resistance ratings

Except where the *building* is protected with a sprinkler system, *external walls* shall have an *FRR* of no less than 30/30/30 in the following circumstances:

a) Single household units and attached side by side dwellings and outbuildings where the external wall is less than 1.0 m and less than 90° from the relevant boundary. The wall shall be fire rated to protect from both directions, and

Amend 2

Errata 1 Feb 2013

b) Any other *multi-unit dwellings* where the *external wall* is less than 5.0 m from the *relevant boundary*, except that windows more than 1.0 m from the *relevant boundary* need not be *fire* rated.

#### 5.2 Roof projections

- **5.2.1** Where the *external wall* is required to have an *FRR*, the eaves projection shall either have an *FRR* of 30/30/30 or the wall shall be extended to the underside of the roof.
- **5.2.2** Where roof eaves extend from an otherwise unrated *external wall* to within 650 mm of the *relevant boundary*, the total eaves *construction* and the *external wall* from which they project shall have an *FRR* of no less than 30/30/30.

### 5.3 Protection from a lower roof

- **5.3.1** Fire spread from a roof close to and lower than an external wall of an attached sleeping unit or attached building on other property shall be prevented by providing an FRR of 30/30/30 to either:
- a) The part of the roof within 5.0 m horizontally of the wall, or
- b) Any part of the wall within 9.0 m vertically of the roof.
- **5.3.2** Fire rating of the roof is not required if the household unit is protected with a sprinkler system complying with NZS 4515.

Amend 2 Dec 2013

Errata 1 Feb 2013



Errata 1 | Feb 2013 |

#### 5.4 Exterior surface finishes

External wall cladding systems shall be tested to the standard test described in Appendix C C7.1 and the peak rate of heat release and the total heat released shall not exceed the limits given in Table 5.1.

.....

These requirements do not apply if *surface finishes* are no more than 1 mm in thickness and applied directly to a *non-combustible* substrate.

Errata 1 Feb 2013

Table 5.1 Requirements fo	r external wall	claddings		
Column A	Column B	Column C	Colum	ın D
	Distance to relevant boundary (angle between wall and boundary is less than 90°)			
	Less than 1.0 m	Distance greater than or equal to 1.0 m and building height less than or equal to 10 m	Distance greater than o building height gre	•
			Unsprinklered	Sprinklered to NZS 4515
Peak heat release rate (kW/m²)	100	No requirement	150	No requirement
Total heat released (MJ/m²)	25	No requirement	50	No requirement

Errata 1 Feb 2013

Amend 2 Dec 2013

Errata 1 Feb 2013

#### 5.5 Carports and similar construction

A carport is permitted to have walls and roof with 100% *unprotected area* provided that all the following conditions are met:

- a) At least two sides are completely open to the environment, and
- b) The carport and adjacent *building* are under the same *ownership*, and
- c) For a roof plan area of no more than than 40 m², no part of the roof is closer than 0.3 m to a *relevant boundary*.

# Part 6: Firefighting

#### **CONTENTS**

6.1 Fire service vehicular access

#### 6.1 Fire Service vehicular access

**6.1.1** If buildings that contain multi-unit dwellings with more than 2 units are located remotely from the steet boundaries of a property, pavements situated on the property and necessary to be used for vehicular access by *fire* appliances shall:

•••••

- a) Be able to withstand a laden weight of up to 25 tonnes with an axle load of 8 tonnes or have a load-bearing capacity of no less than the public roadway serving the property, whichever is the lower, and
- b) Be trafficable in all weathers, and
- c) Have a minimum width of 4.0 m, and
- d) Provide a clear passageway of no less than 3.5 m in width and 4.0 m in height at site entrances, internal entrances and between buildings, and
- e) Provide access to a *hard-standing* within 20 m of:
  - i) an entrance to each unit contained in the *building*, and
  - ii) any inlets to *fire* sprinkler or *building fire* hydrant systems.

#### Comment:

Access to *buildings* for *fire* appliances will be generally via public streets, but provision is needed on large, multi-*building* sites to enable appliances to reach any *building*.

Amend 2 Dec 2013



# Part 7: Prevention of fire occurring

#### **CONTENTS**

- 7.1 Solid fuel appliances
- 7.2 Gas-burning appliances
- 7.3 Oil-fired appliances
- 7.4 Downlights
- 7.5 Open fires

The design, construction and/or installation of certain types of fixed appliances using controlled combustion and other fixed equipment is specified as follows.

#### 7.1 Solid fuel appliances

- **7.1.1** AS/NZS 2918, with the modifications given in Paragraph 7.1.2, is an Acceptable Solution for the installation of:
- a) Domestic solid fuel burning appliances, installed in either domestic or commercial situations, and
- b) Flue systems.

A normative Appendix is an integral part of this Standard.

#### 7.1.2 Modifications to AS/NZS 2918

Delete paragraph 3.8 and substitute the following:

"3.8 Seismic restraint

The appliance and the floor protector shall be mechanically fixed to the floor itself.

The test seismic force shall be taken as the application of a horizontal force equal to 0.40 times the appliance weight acting in any direction at the mid-height of the combustion chamber. The appliance shall not move, tilt or be dislodged from its installed position during the application of the test force.

The weight of the flue system and a wetback, if fitted, shall not be included in the test."

Delete Section 7 and substitute the following:

"7.1 Ventilation

Ventilation shall be in accordance with Acceptable Solution G4/AS1.

7.2 Water heating equipment

Water heating appliances installed in conjunction with the heating appliance shall be vented and shall comply with Acceptable Solution G12/AS1."



#### 7.2 Gas-burning appliances

**7.2.1** For gas-burning appliances AS/NZS 5601.1 sections 6.7, 6.8 and 6.9 and Appendix H are Acceptable Solutions for the *construction* and installation of *flues* and sections 5.11, 6.2, 6.3 and 6.10 are Acceptable Solutions for the installation of appliances, with the modifications given in Paragraph 7.2.2.

7.2.2 Modifications to AS/NZS 5601.1

Delete paragraph 6.2.11 and substitute the following:

"6.2.11 Seismic restraint

Seismic restraint of appliances installed in buildings shall be designed in accordance with B1/VM1 Paragraphs 2.0 and 13.0."

Add a Note to 6.4 as follows:

"Ventilation requirements are contained in Acceptable Solution G4/AS1. The ventilation requirements of this Standard may exceed the performance requirements of NZBC G4."

Delete the Note to paragraph 3.1.2 (d).

Delete paragraph 3.1.4 and substitute the following:

"3.1.4 Stability

The appliance shall be mechanically fixed to the building.

The test seismic force on the fuel tank shall be taken as the application of a horizontal force in kilograms numerically equal to 0.40 times the tank volume in litres acting at the centre of the tank. The test seismic force on the appliance shall be taken as the application of a horizontal force equal to 0.40 times the appliance operating weight acting at the centre of the appliance.

The appliance and the fuel tank shall resist their respective seismic forces with no significant movement."

Delete the words "without specific approval" from paragraph 3.2.8 (b).

Delete paragraph 5.1.1.

Add Note to 5.2.2:

"Note: Refer to Acceptable Solution G4/AS1 for ventilation requirements."

**7.3.3** AS/NZS 2918 Sections 2 and 4 are also Acceptable Solutions for the installation of *flues* for domestic oil-fired appliances.

Amend 2 Dec 2013

#### 7.3 Oil-fired appliances

**7.3.1** AS 1691, with the modifications given in Paragraph 7.3.2, is an Acceptable Solution for the installation of domestic oil-fired appliances.

#### 7.3.2 Modifications to AS 1691

Delete paragraph 2.2.3 and substitute the following:

"2.2.3 Electrical equipment

Electrical equipment shall comply with Acceptable Solution G9/AS1 or Verification Method G9/VM1."

Delete "CSIRO durability Class 2 or better" from paragraph 3.1.2 (b) and substitute "H5 treatment".

#### 7.4 Downlights

**7.4.1** Recessed luminaires shall be one of the following types, as specified in AS/NZS 60598.2.2:

- a) IC-F, or
- b) IC, or
- c) CA-80 or
- d) CA-135.

#### Comment:

There is a requirement for a clearance of 100 mm from recessed luminaires to insulation materials when installing insulation in existing *buildings* where the type of luminaire is undefined.



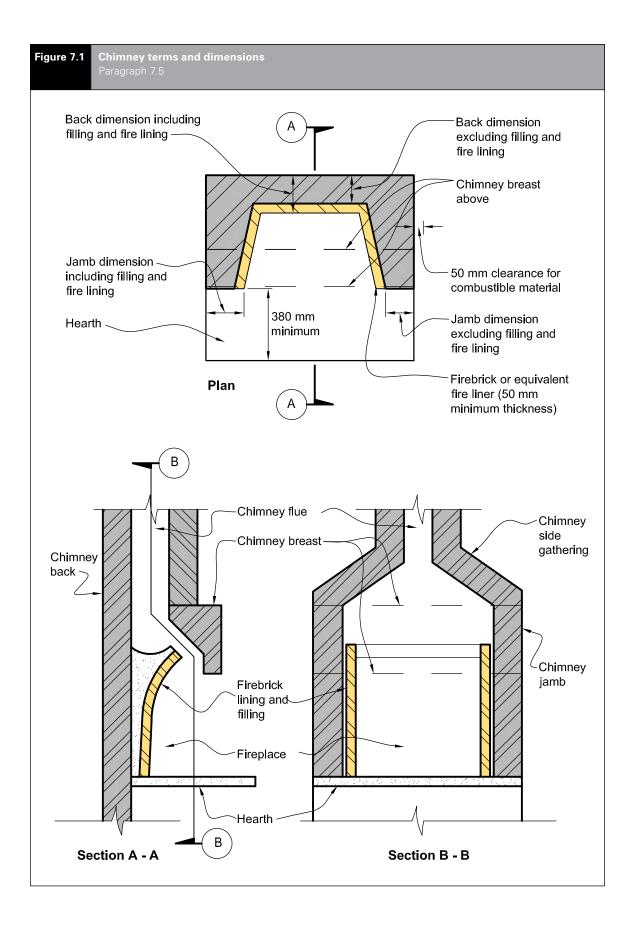
#### 7.5 Open fires

#### Chimneys

**7.5.1** Chimneys shall be constructed in accordance with Table 7.1 and Figure 7.1. They shall have:

- a) Fireplaces lined with fire bricks having a thickness of no less than 50 mm
- b) Fireplace joints of non-combustible material and shall be sealed against air leakage
- c) Chimney brickwork of no less than a single skin of brick 90 mm thick plus a 65 mm thick layer of grout, and
- d) An expansion gap provided in *chimneys* containing *flue liners*. These *flue liners* shall be wrapped in a *combustible* material of thickness no less than 0.25 mm (for example heavy-quality *building* paper) to prevent the grout filling from bonding with the *flue liner*.

Table 7.1 Minimum acceptable dimensions of chimneys					
Chimney construction	Chimney jamb and chimney back thickness		Chimney breasts and side gathering, and chimney wall thickness above the level of the gather, excluding linings (mm)		
	Excluding filling and flue liner (mm)	Including filling and flue liner (mm)			
Concrete	170	255	170		
Brickwork	155	230	155		
Precast pumice concrete	85	170	85		



- **7.5.2** Cross-sectional areas of *flues* shall be no less than 0.03 m<sup>2</sup> for an open *fireplace* (see Figure 7.2).
- **7.5.3** *Flue* linings shall be one of the following types:
- a) Clay *flue liners* with rebated or socketed joints
- b) Imperforate clay pipes with socketed joints
- c) High alumina cement and kiln-burnt aggregate pipes, with rebated or socketed joints, or steel collars around joints.

The linings shall be fitted with the sockets or rebates uppermost to prevent condensate running out, and to prevent any caulking material from being adversely affected. Joints between the liners, and any space between liners and the masonry, shall be filled with weak mortar or insulating concrete (see Figure 7.2 (a)).

- **7.5.4** *Flue liners* are not required for:
- a) Brick chimneys if constructed of two
   90 mm skins of brickwork with a 65 mm grout-filled gap between (see Figure 7.2 b))
- b) Ordinary concrete chimneys
- c) Precast pumice concrete chimneys.
- **7.5.5** Clearance above roofs shall be in accordance with Figure 4.9 of AS/NZS 2918.
- **7.5.6** Every *fireplace* shall have a separate *flue*.
- **7.5.7** *Flue* joints shall be of *non-combustible* material and sealed against air leakage.
- **7.5.8** Hearths for fireplaces shall:
- a) Be *constructed* of fully grouted stones, bricks or concrete of no less than 50 mm total thickness
- b) Extend no less than 230 mm on each side of the *fireplace* opening, and no less than 380 mm forward of the *fireplace* opening, and
- c) Have no combustible material closer than the clearances given in Paragraph 7.5.8 b) from the upper and lower surfaces of the hearth.

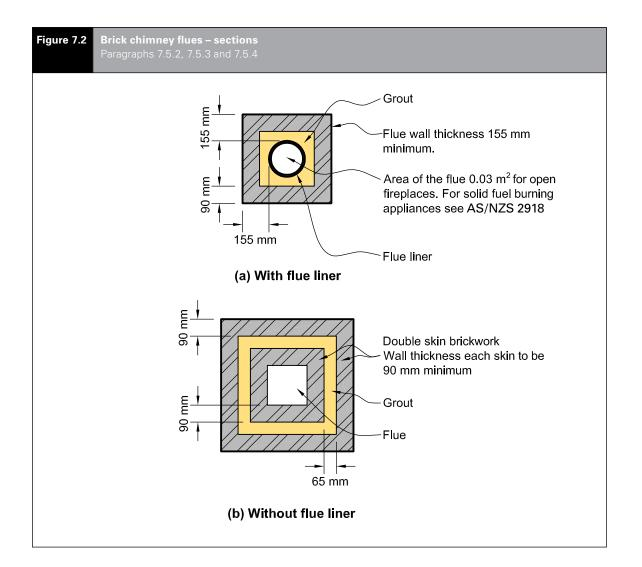
- **7.5.9** Clearances between a *chimney* and any *combustible* material (see Figure 7.3) shall be no less than:
- a) 200 mm at any opening in the *flue*, or at the *fireplace* opening, and
- b) 200 mm above or below the upper surface of the *hearth*, and 75 mm from the lower surface of the *hearth*.
- **7.5.10** Hearth edges are to be separated from combustible material with insulating material having a minimum service operating temperature of 150°C.

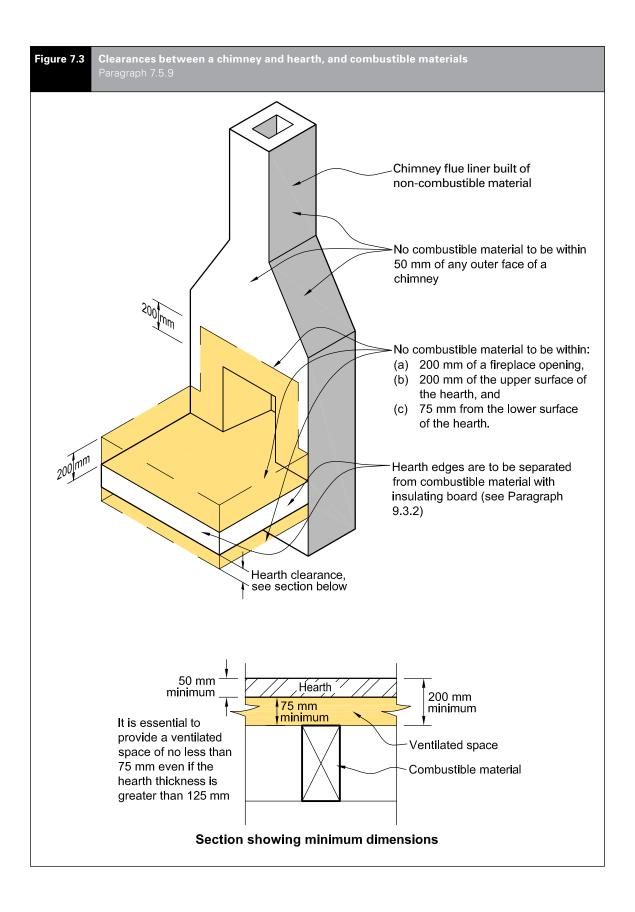
#### Comment:

AS/NZS 2918 Appendix C gives a test method for heat-resistant and heat-tolerant materials.

- **7.5.11** A ventilated space of no less than 50 mm shall be provided between the outer face of a *fireplace*, *chimney* or *flue* and any *combustible* material.
- **7.5.12** AS/NZS 2918 Sections 2 and 4 are also Acceptable Solutions for the installation of *flues* from open *fires*.







# Appendix A (normative): Fire safety precautions

#### A1.1 Fire alarm and sprinkler systems

**A1.1.1** Fire alarm systems used in fire safety systems shall satisfy the requirements of Acceptable Solution F7/AS1. Fire sprinkler systems used in the fire safety systems shall, except where specified, also satisfy the requirements of Appendix B.

### A1.2 Requirements common to alarm systems

**A1.2.1** Except for domestic smoke alarm systems and, where otherwise specified, each *fire* alarm system, regardless of method of activation, shall be provided with a means of communication with the Fire Service in accordance with Acceptable Solution F7/AS1.

#### A2.1 Fire safety system descriptions

**A2.1.1** The following text provides a brief description of *fire safety systems* not otherwise described in Acceptable Solution F7/AS1. See F7/AS1 for descriptions of *fire* alarm systems Types 1, 2, 3, 4, 5, 6 and 7.

## Type 9 – Smoke control in air handling systems

Where smoke control is required in relation to heating, ventilating or air conditioning systems, it shall comply with the requirements of either:

- a) AS/NZS 1668: Part 1 and interface with any Type 4 or 7 system installed if it is self contained detection, control and provision of output signal/alarm, or
- b) NZS 4512 to provide ancillary function output for control of the *HVAC* system if a Type 4 or 7 alarm system is used as a means of smoke detection.

# Type 18 – Fire hydrant systems for buildings

Fire hydrant systems shall comply with NZS 4510.



# Appendix B (normative): Fire sprinkler systems

#### **B1.1 Introduction**

**B1.1.1** Wherever sprinklers are required by this Acceptable Solution, they shall comply with the relevant New Zealand Standard, amended as shown in Paragraphs B2.1 and B3.1.

#### **B2.1** Automatic fire sprinkler systems

B2.1.1 NZS 4541 is amended as follows:

Clause 103 Definitions

**Sprinkler system** A system including:

- (a) to (i) No change.
- (i) Delete.
- (k)Delete.
- (I) No change.

Clause 205 Delete entire clause.

Clause 209 Delete entire clause.

Clause 1203 Routine Surveys

**Clause 1203.1** Delete first two paragraphs and replace with:

"It is important that a sprinkler system at all times complies with this Standard as amended by Paragraph B2.1 of Appendix B to C/AS1 in all respects. To ensure that building alterations, changes in process or storage patterns or progressive deterioration of system components do not prejudice system compliance, a comprehensive survey shall be carried out biennially at intervals not exceeding 28 months. Such surveys shall be carried out by an independent qualified person."

Amend 2 Dec 2013

Amend 2

#### **B3.1 Residential fire sprinkler systems**

B3.1.1 NZS 4515 is amended as follows:

Clause 1.5 Definitions

**Sprinkler system** A system including:

(a) to (g) No change.

(h) Delete.

Clause 1.11 Delete entire clause.

Clause 2.1.2 Delete.
Clause 2.1.3 Delete.



# Appendix C (normative): Test methods

#### C1.1 General

This Appendix contains test methods for confirming that specific building elements satisfy relevant provisions of the Acceptable Solutions for Protection from Fire. It includes both established standard tests and other test methods for building elements in situations where standard tests are unavailable.

#### C2.1 Flammability of floor coverings

Materials shall be assigned a critical radiant flux when tested to:

ISO 9239 Reaction to fire tests for flooring – Part 1: Determination of the burning behaviour using a radiant heat source.

#### C3.1 Flammability of suspended flexible fabrics and membrane structures

Materials shall be assigned a *flammability* index when tested to:

AS 1530 Methods for fire tests on building materials and structures -Part 2: Test for flammability of materials.

#### C4.1 Properties of lining materials

#### C4.1.1 Combustibility test

Materials shall be classified as noncombustible or combustible when tested to:

AS 1530 Methods for fire tests on building materials and structures -

Part 1: Combustibility test for materials.

C4.1.2 Materials for internal surface linings shall be given a Group Number in accordance with Appendix A of C/VM2 and tested to either:

ISO 5660 Reaction-to-fire tests Part 1 Heat release rate (cone calorimeter method), and Part 2 Smoke production rate (dynamic method), or

ISO 9705 Fire tests - Full scale room test for surface products

#### C5.1 Fire resistance

**C5.1.1** Primary and secondary elements, closures and fire stops shall be assigned a fire resistance rating (FRR) when tested to:

- a) AS 1530 Methods for fire tests on building materials and structures -Part 4: Fire resistance tests of elements of building construction, or
- b) NZS/BS 476 Fire tests on building materials and structures - Parts 21 and 22.

Feb 2013

#### **C5.1.2** *Fire stops* shall be tested:

- a) In circumstances representative of their use in service, paying due regard to the size of expected gaps to be fire stopped, and the nature of the fire separation within which they are to be used, and
- b) In accordance with AS 4072: Components for the protection of openings in fireresistent separating elements -Part 1: Service penetrations and control joints.



#### C6.1 Fire doors and smoke control doors ••••••

**C6.1.1** *Fire doors* shall be evaluated in circumstances representative of their use in service, and shall comply with NZS 4520 Fire-resistant doorsets.

#### Smoke control doors

C6.1.2 A door shall be deemed to be a smoke control door if, in addition to the requirements in this Acceptable Solution for smoke control doors:

- a) The door is a fire door that is fitted with appropriate smoke seals, or if:
- b) It is constructed with solid core leaves. Solid timber core leaves, when used, shall have a leaf thickness of no less than 35 mm, and

Amend 2 Dec 2013

> c) It is provided with smoke seals as required by this Acceptable Solution. Smoke seals shall be in continuous contact with the mating element, and located so as to minimise interruption by hardware, and

Amend 2 Dec 2013

- d) The frames are constructed of timber, and the jambs are no less than 30 mm thick, and
- e) Any vision panel cut-outs are no less than 150 mm from the leaf edges, and
- f) The maximum average clearances (excluding pre-easing) are:
  - i) Leaf to frame 3 mm
  - ii) Leaf to leaf 5 mm
  - iii) Leaf to top of any floor covering 10 mm, and
- g) Any additional facings shall be adhesive fixed, and
- h) It is provided with signage identifying it as a smoke control door in accordance with Acceptable Solution F8/AS1.

#### **Frictional forces**

**C6.1.3** The forces required to open any *fire* door or smoke control door on an escape route shall not exceed 67 N to release the latch, 133 N to set the door in motion, and 67 N to open the door to the minimum required width. These forces shall be applied at the latch stile. These requirements do not apply to horizontal sliding doors in risk group SI or to power-operated doors.

#### **Self-closing provision**

**C6.1.4** All fire and smoke control door leaves shall be self-closing, and provision shall be made for the self-closing device to be adjustable during commissioning to satisfy the requirements of Paragraph C6.1.3 after installation.

**C6.1.5** Where it is desirable in normal circumstances for a fire door or smoke control door to operate freely, it is acceptable to use a self-closer mechanism which activates in the event of fire but does not operate at other times.

#### Comment:

- 1. These circumstances can occur where people are under care. Leaving the door to the occupant's room (or suite) open reduces that occupant's feeling of isolation and permits ready observation
- 2. Self-closers can be an obstruction to the elderly and people with disabilities, who may have difficulty in opening the door against the pressure applied by the self-closer. Acceptable Solution C/AS3 Paragraph 4.6 describes situations where smoke control doors do not have to be self closing where they are used within a group sleeping area or suite.

#### Automatic smoke-sensing devices

**C6.1.6** Automatic smoke-sensing devices complying with NZS 4512, if used, shall be positioned within the stream of air that passes the door when the smoke control door is fully open.



## C7.1 Fire properties of external wall cladding systems

**C7.1.1** Fire properties of external wall cladding systems shall be determined in accordance with:

ISO 5660 Reaction-to-fire tests – Heat release, smoke production and mass loss rate –

Part 1: Heat release rate (cone calorimeter method).

**C7.1.2** In addition to meeting the general requirements of ISO 5660 Part 1, testing shall be in accordance with the following specific requirements:

- a) An applied external heat flux of 50 kW/m<sup>2</sup>, and
- b) A test duration of 15 minutes, and
- c) The total heat release measured from start of the test, and
- d) Sample orientation horizontal, and
- e) Ignition initiated by the external spark igniter.

**C7.1.3** Timber claddings which have a *fire retardant* treatment incorporated in or applied to them shall be subjected to the regime of accelerated weathering described in ASTM D 2898 Method B with the water flow rate from Method A before testing in accordance with the requirements of Paragraph C7.1.1.

**C7.1.4** External wall cladding systems which comprise only materials which individually are classified as *non-combustible* may be deemed to satisfy all the requirements of Paragraph 5.8.1.

#### Comment:

The *non-combustible* classification represents a more onerous performance level than those required by Paragraph 5.8.1 and is therefore acceptable. A *non-combustible* classification may be claimed only if the respective materials have been subjected to testing as described in Paragraph C7.1.1.

**C7.1.5** Claddings incorporating a metal facing with a melting point of less than 750°C covering a *combustible* core or insulant shall be tested as described in Paragraph C7.1.2 without the metal facing present.

#### Comment:

Aluminium has a melting point of less than 750°C.



# Index C/VM1 and C/AS1

References are to the relevent paragraphs, figures or tables in **C/VM1 and C/AS1** unless otherwise stated. References to Appendices are prefixed by the Appendix letter.

	Alterations and changes of use
Errata 1   Feb 2013   Errata 1   Feb 2013	Control of external fire spread.AS1 Part 5Carports and similar structuresAS1 5.5Exterior surface finishesAS1 5.4, Table 5.1Fire resistance ratingsAS1 5.1Protection from a lower roofAS1 5.3Roof projectionsAS1 5.2
	Control of internal fire and smoke spread AS1 Part 4
Amend 2 Dec 2013	Fire separations
	Escape routes
	Height and width
	FirecellsAS1 Part 2ProvisionAS1 2.1Firecell floor area limitsAS1 2.1.1
	FirefightingAS1 Part 6Fire Service vehicular accessAS1 6.1
	Fire resistance ratings
	Fire safety systemsAS1 Part 2, 2.2, Table 2.1, Appendix AFire alarm and sprinkler systemsAS1 A1.1Fire safety system descriptionsAS1 A2.1Requirements common to alarm systemsAS1 A1.2
	Fire sprinkler systemsAppendix BAutomatic fire sprinkler systemsB2.1IntroductionB1.1Residential fire sprinkler systemsB3.1
	GeneralAS1 Part 1ScopeAS1 1.1, 1.1.1, Table 1.1Hazardous substancesAS1 1.1.5Outside the scopeAS1 1.1.2Using this Acceptable SolutionAS1 1.2
	Means of escape



Escape routes	See escape routes
Downlights	Part 7
Chimneys	7.5.1, 7.5.2, 7.5.3, 7.5.4, 7.5.5, 7.5.6, 7.5.7, 7.5.8, 7.5.9, 7.5.10, 7.5.11, 7.5.12, Figures 7.1, 7.2 and 7.3, Table 7.1
	VM1 1.1 VM1 1.1.1
Fire doors and smoke con- Automatic smoke-sens Frictional forces Self-closing provision . Smoke control doors . Fire resistance	Appendix C trol doors
Flammability of suspended and membrane structures General	rings

